

MDPI

Review

# Precision Pollination Strategies for Advancing Horticultural Tomato Crop Production

Angus Dingley <sup>1,2</sup>, Sidra Anwar <sup>2</sup>, Paul Kristiansen <sup>1</sup>, Nigel W. M. Warwick <sup>1</sup>, Chun-Hui Wang <sup>3</sup>, Brian M. Sindel <sup>1,\*</sup> and Christopher I. Cazzonelli <sup>2,\*</sup>

- Agronomy and Soil Science, School of Environmental and Rural Science, University of New England, Armidale, NSW 2351, Australia; wallabygus@gmail.com (A.D.); pkristi2@une.edu.au (P.K.); nwarwick@une.edu.au (N.W.M.W.)
- Hawkesbury Institute for the Environment, Western Sydney University, Locked Bag 1797, Penrith, NSW 2751, Australia; s.anwar@westernsydney.edu.au
- School of Mechanical and Manufacturing Engineering, University of New South Wales, Sydney, NSW 2052, Australia; chun.h.wang@unsw.edu.au
- \* Correspondence: bsindel@une.edu.au (B.M.S.); c.cazzonelli@westernsydney.edu.au (C.I.C.)

Abstract: Global climate change and anthropological activities have led to a decline in insect pollinators worldwide. Agricultural globalisation and intensification have also removed crops from their natural insect pollinators, and sparked research to identify alternate natural insect pollinators and artificial technologies. In certain countries such as Australia the importation of commercial insect pollinators is prohibited, necessitating manual labour to stimulate floral pollination. Artificial pollination technologies are now increasingly essential as the demand for food grown in protected facilities increases worldwide. For tomato fruits, precision pollination has the ability to vastly improve their seed set, size, yield, and quality under optimal environmental conditions and has become financially beneficial. Like many crops from the Solanaceae, tomatoes have a unique self-pollinating mechanism that requires stimulation of the floral organs to release pollen from the poricidal anthers. This review investigates various mechanisms employed to pollinate tomato flowers and discusses emerging precision pollination technologies. The advantages and disadvantages of various pollinating technologies currently available in the protected-cropping industry are described. We provide a buzz perspective on new promising pollination technologies involving robotic air and acoustic devices that are still in their nascency and could provide non-contact techniques to automate pollination for the tomato horticultural industry.

**Keywords:** tomato flower; bee buzz; artificial pollination; precision technology; robotic; sonic; acoustic; Solanaceae



Citation: Dingley, A.; Anwar, S.; Kristiansen, P.; Warwick, N.W.M.; Wang, C.-H.; Sindel, B.M.; Cazzonelli, C.I. Precision Pollination Strategies for Advancing Horticultural Tomato Crop Production. *Agronomy* **2022**, *12*, 518. https://doi.org/10.3390/ agronomy12020518

Academic Editor: Sara Serra

Received: 17 December 2021 Accepted: 14 February 2022 Published: 18 February 2022

**Publisher's Note:** MDPI stays neutral with regard to jurisdictional claims in published maps and institutional affiliations.



Copyright: © 2022 by the authors. Licensee MDPI, Basel, Switzerland. This article is an open access article distributed under the terms and conditions of the Creative Commons Attribution (CC BY) license (https://creativecommons.org/licenses/by/4.0/).

# 1. Introduction

The Australian tomato industry has two distinct markets worth a combined AUD 645 million in the 2018–19 financial year [1]. The processing market consists almost entirely of field-grown tomatoes, whereas a large proportion of the fresh-market produce is grown in protected-cropping facilities [2]. Protected cropping presents unique opportunities to improve production efficiencies, although it can be accompanied by increased labour requirements [3]. Tomato fruit production is heavily reliant on effective pollination services as the number of seeds within the fruit, produced through pollination, correlates with fruit size and weight [4]. Some high-tech protected-cropping facilities (e.g., glasshouses and environmentally controlled polytunnels) in Australia can exclude natural pollination vectors such as wind or insects, and so artificial floral stimulation is needed to achieve higher production [5]. It was estimated by that hand pollination costs the protected tomato growing industry approximately AUD 25,000/ha/year [6]. These costs represent a significant cost to tomato production in Australia and are detailed in this review.

Agronomy 2022, 12, 518 2 of 20

Environmental conditions have been shown to affect plant physiology and the ability of the flower to be pollinated [7]. Extreme high temperatures (>34 °C) impact microsporogenesis, leading to less pollen with lower viability [8]. Heat stress also limits sucrose translocation throughout the plant, reducing assimilate allocation to the fruit [8]. Conversely, low temperatures <17 °C prevent floral anther fusion and change responses to mechanical vibration, as well as retarding pollen tube growth [8]. A higher relative humidity affects pollen adhesion, both to itself and the stigma surface [9]. While relative humidity and temperature can be controlled within most high-tech glasshouse facilities, these parameters can be difficult to control in low-tech protected-cropping facilities (e.g., polytunnels). The environmental influence on tomato flower pollination is a major factor affecting the success of pollination technology and ultimately the productivity of protected cropping facilities.

Tomatoes have unique pollen restriction adaptations that match the abundance and efficiency of natural pollinators in order to maximise the probability of successful reproduction [10]. Their poricidal anthers require vibration to impart inertia on the pollen grains within the anther locule so that they can overcome adhesion forces and exit through the apical pore [11]. Only specific stimulations can cause this reaction, which serves to distinguish between insects so that only the most efficient pollinators can extract pollen [12]. This suggests that vibrational stimulation beyond that capable by insect morphologies may elicit greater pollen expulsion. However, the exact pollen expulsion mechanism is still poorly understood with a combination of centrifugal, kinetic and electrostatic forces hypothesised to be responsible [13]. Tomato flower development and fruit quality production are discussed in this review in the context of the pollinator.

Tomato floral pollination by bumblebees (Bombus terrestris/impatiens) resulted in a 74% increase in fruit weight compared with non-pollinated controls, with artificially pollinated tomatoes only achieving a 28% increase [14]. Bumblebees offer the greatest benefit—cost ratio in terms of pollination services as a single bee can pollinate up to 500 plants per day [15,16]. Bees may also be able to make better use of optimal pollination windows as reared colonies are available to pollinate over an entire 24 h period, whereas human pollinators are restricted to certain working hours, and most commonly only operate three times per week [17]. Australian biosecurity laws, however, prohibit the importation of commercially reared bumblebees for fear of contribution to the spread and pollination of significant weeds that already cost AUD 4.9 billion to the economy per annum [5,18]. As a consequence, there has been an increasing interest in the use of native solitary bees, such as Amegilla zonata (the native blue-banded bee), as commercial pollinators [19]. Their pollination capacity has been shown to be comparable to that of the bumblebee, although mass rearing and adaptation to protected-cropping environments have been noted as significant uptake challenges [14]. Alternative insect pollination methods and their associated ecosystem benefits will be reviewed from a sustainability perspective relevant to the Australian tomato industry.

Insect pollination of the tomato flower involves physical and acoustic vibrations [11]. Vibrations of the same frequency are not necessarily equal as they can vary in energy output with amplitudes of displacement, acceleration and velocity [20]. This variation is related to the pollen extraction efficiency of different insect species through their capacity to generate vibrations. The role of acoustic vibrations during sonication is poorly understood, and acoustics could be a by-product of physical vibration [21], even though acoustic stimulation alone can improve tomato pollination [11]. These contrasting notions highlight the ambiguity around energy transmission from the pollinator to the flower. Vibrations are not equally transmitted through floral structures [22], which means that the vibration must be applied around the natural frequency of the flower for a significant acceleration response to be experienced [11]. Non-resonant frequencies are dampened by the floral structures causing the pollen to not be ejected [23]. Bees have been shown to overcome this selectivity by extending the duration of the sonication event [24]. The magnitude of energy transmission is dependent on the physical properties of the floral structure, which are highly correlated to turgor pressure [11]. It is unknown whether the magnitude of the

Agronomy **2022**, 12, 518 3 of 20

stimulus must change to suit the inherent variability in shape and structural properties of flowers from different cultivars or even individual plants. The mechanisms of buzz- and vibration-induced pollination detailed in this review enable a deeper understanding of how artificial technologies can be utilised within the tomato copping industry.

Artificial mechanical strategies to control precision pollination are required to improve industry productivity. Vibrating probes are used to stimulate pollen expulsion and have been shown to increase glasshouse fruit yield by 75% [20,25]. Air jet pulses are also being investigated to improve pollination but in the past were found to be less effective than the vibrating wand [26]. Contactless, acoustic excitation technology that simulate the vibration induced by a bee could provide an alternative. The cost of artificial pollination is a concern to the Australian tomato industry and advanced robotic technologies that automate pollination services have begun to emerge. While the lack of bumble bees for pollination is unique to Australia as the majority of foreign tomato-growing nations have endemic *Bombus* spp., robotic non-contact techniques have superior potential to reduce overall production costs [27]. This review investigates tomato floral pollination mechanics and artificial pollination methods suitable for maintaining tomato production. A deeper knowledge of the key pathways to simulate buzz pollination technology and optimise tomato floral pollination within a specific growth environment can direct future research towards developing precision pollination strategies.

#### 2. Tomato Production in Australia

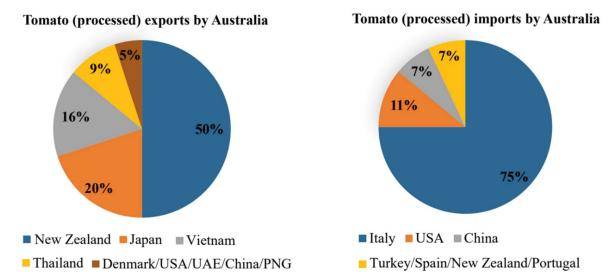
The two main markets for tomatoes in Australia, fresh tomatoes and processed tomato products, have unique management practices, growing conditions, and postharvest operations to ensure the product meets consumer requirements [28]. Australia produced ~329,000 t of tomatoes from 4278 ha in 2018–19. About half (51%) of crop value is in the processing industry; the remainder of market value is in the production and postharvest management of fresh produce [1]. The processing market is supplied almost entirely by field tomatoes that are predominantly grown in the Goulburn Valley region of Victoria and Murrumbidgee Irrigation Area of New South Wales [29]. Figures from the 2018 Processing Industry report showed that the industry is supplied by eleven major growers and dominated by two major processors, Kagome and SPC Ardmona [28]. Seasonality in production requires the importation of ~127,000 t (AUD 161 million) of tomato products, mainly from Italy, China, and the USA, to meet Australian consumer demand (Figure 1). In 2017, Australia exported ~8000 t of tomato products, predominantly to New Zealand, Japan and Vietnam (Figure 1). The most recent agricultural commodity reports from the Australian Bureau of Statistics, showed that ~1800 ha were planted in 2018–19, which produced ~169,000 t of tomatoes for processing (averaging 92.3 t/ha) with farmers in Victoria growing the majority (~163,000 t) on ~1600 ha of land [1].

The fresh fruit market was supplied by ~2400 ha of outdoor and undercover production systems that produced ~159,000 t of tomatoes in 2018–19 [1]. Most of the outdoor tomatoes were grown in Queensland around Bowen, Bundaberg, and the Darling Downs, with, 44,175 t of fresh tomatoes being grown on 1390 ha [1]. Economies of scale are particularly important for undercover production systems [31], leading to 61.5% of undercover tomatoes being produced by only three large suppliers—Costa, Flavorite and Perfection Fresh [3]. Of these three suppliers, half of their infrastructure is devoted to tomatoes [32]. Nationally, ~377 ha of protected-cropping infrastructure (that shelter crops and enable modification of growth conditions as well as protect from pests and adverse weather conditions) produced ~93,400 t of tomatoes in 2018–19. Protected cropping has been expanding at 60% p.a. since 2015, which exceeds the global expansion rate of 5% annually [2].

Production increased by 205% between the 2008/9 and 2014/15 seasons due to the construction of larger, more technical facilities by corporate growers such as Costa [3]. Geographical location of the facilities prioritises transport linkages to market destinations and distributors, proximity to resources and labour, with climate as a secondary consideration. Availability and the cost of labour is seen as the primary constraint to future expansion.

Agronomy **2022**, 12, 518 4 of 20

An estimated 11,293 h/ha of labour is required in the greenhouse for tomato production (pruning, pollinating, and picking), which equates to ~7 workers/ha. High employee retention is difficult because of the seasonality of foreign workers and the use of unskilled labour. The greenhouse production efficiency associated with precise control over the environmental conditions and nutrient treatment are unquestionable. The productivity of greenhouse production has been shown to be significantly greater than field production revealing a favourable future for this industry (Table 1) [33].



**Figure 1.** Comparison of the Australian global import and export markets of processed tomato fruits (tonnes of product). Most tomato imports come from Italy, USA and China. The tomato export market primarily consists of smaller countries geographically close to Australia such as New Zealand, Japan, Vietnam and Thailand. Data were sourced from a 2017 report [30].

**Table 1.** A comparison by Protected Cropping Australia on the production statistics between field and greenhouse tomato production in the Australian fresh fruit market industry. In all instances, greenhouse production is an order of magnitude (>400%) greater than field grown tomatoes, highlighting a high efficiency in greenhouse production [33].

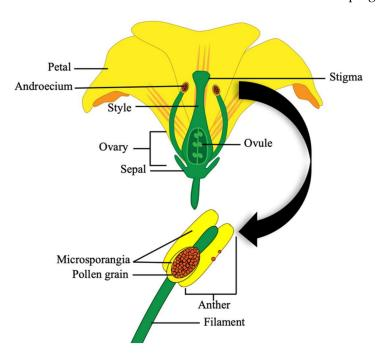
Productivity	Field Grown	Greenhouse Produced
Per unit area (kg of fruit/m <sup>2</sup> )	18	76
Per plant (kg of fruit/plant)	5.3	25.3
Per water usage (g fruit/L of water)	7.4	38.2

## 3. Tomato Flower Development and Fruit Production

Tomato fruit production is heavily reliant on effective pollination of tomato flowers. The tomato flower is comprised of four concentric whorls, with the outermost being the calyx (sepals), followed by the corolla (petals), then the androecium (stamens) and the innermost gynoecium (pistil and carpels) (Figure 2) [34]. The inflorescence meristem has a cymose growth pattern, with laterally alternating floral meristems, that produce a zig zag shape along the truss [35]. Floral morphology may impact pollen deposition pathways. Herkogamy is the separation in space of the anther and stigma of the flower, which may encourage cross pollination [36]. If the stigma extends beyond the anthers (approach herkogamy) cross pollination may be favoured as the pollinator (e.g., a bee) contacts the stigma before collecting pollen from that flower on its body [37,38]. Herkogamy may become prominent when the availability of pollinators is scarce [36]. Herkogamy of the tomato flower favours cross-pollination, or outcrossing [39], whereas a smaller separation between the anthers and the stigma would increase the chance of self-fertilisation and therefore the risk of inbreeding depression and increase the prevalence of deleterious

Agronomy **2022**, 12, 518 5 of 20

mutations in breeding populations [40]. Commercial tomato plants are grown from new seed each year, which means self- or cross-pollination is not important to the producer, but rather an area of interest to tomato breeders when developing new cultivars [41].



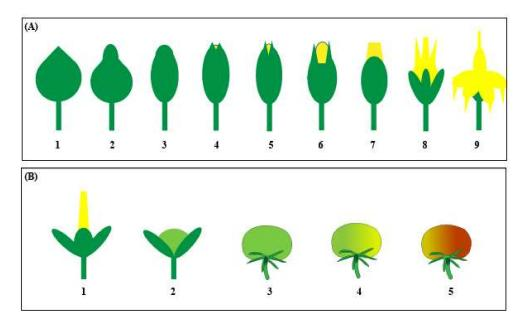
**Figure 2.** A stylised diagram of the tomato floral anatomy. This general morphology is consistent across angiosperms. The diagram illustrates the male sexual organs (androecium) that consists of the anther containing pollen grains encased in a sac-like structure called the microsporangia. The poricidal anther is not freely accessible and legitimate access is restricted to bees capable of vibrating the anther. Mechanical vibrations disrupt trichomes binding the poricidal anthers to assist in the release of pollen. The anther is attached to the filament that protrudes from below the female gynoecium. The gynoecium consists of the ovary, style and stigma to which the pollen grains bind.

Pollination does not usually occur until the floral petals emerge fully developed (Figure 3A). Pollination is part of the flowering process whereby pollen grains are released from the microsporangia within the dehisced porticidal anther and fall onto the receptive stigma surface at the end of the style (Figure 2) [42].

Fertilization occurs 24–48 h after pollination when the flower is mature (Figure 3A; stages 8–9) [42]. Dehiscence is the mechanical rupture of the anther's epidermal cells after the anthers reach maturity. This occurs 24–48 h after the opening of the corolla (petals). Vibrating the flower causes movement of the epidermal cells of the anther and this gives the pollen grains enough inertia to overcome their adhesion forces, causing them to be shed [11]. Tomatoes are receptive to their own pollen, making them self-fertile, but the stigma is often receptive for several days prior to anther dehiscence from the same flower, which allows the opportunity for cross-pollination from other flowers on the same and/or neighbouring tomato plants [43]. Once the pollen sticks to the stigma, a pollen tube grows down the style into the ovary (Figure 2), where ovules are fertilised to become seeds and the ovary transitions into a fruit (Figure 3B) [42]. The flesh of the fruit is derived from, and genetically identical to the female structures, whilst the seeds are a hybrid of the parental genomes [44].

Extrinsic factors, such as plant density, floral morphology, and pollinator abundance, as well as behaviour, create sufficient variation that can dilute outcrossing ability in natural populations [36]. In controlled environments, herkogamy could significantly influence the success of pollination. Long styles (e.g., due to low solar irradiance and high fertility) increase pollen transfer between separate individual flowers, whereas short styles (high solar irradiance) increase the chances of self-fertilisation [45].

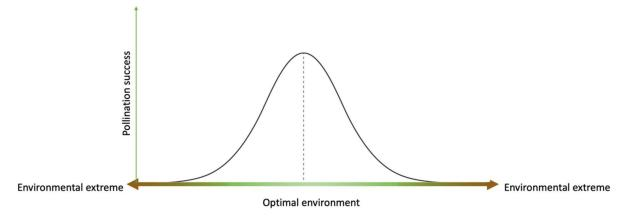
Agronomy **2022**, 12, 518 6 of 20



**Figure 3.** Stylised diagram of tomato flower and fruit development stages. (**A**) Tomato flower development. A numbered scale (1–9) is used to denote each new stage. It can take ~1–2 days/stage until the flower bud (stage 1) reaches full maturity (stage 9; ~15–17 days). (**B**) Tomato developmental stages after pollination showing stages of fruit development. The numbered scale shows the pollinated flower (stage 1), expanding fruit (stage 2), mature green fruit (stage 3), ripening fruit (Breaker stage 4) and mature ripe fruit (stage 5).

#### 4. Environmental Influences on Pollination

Plant responses to environmental factors are intrinsically linked, which means multiple physiological pathways controlling pollination may be affected simultaneously (Figure 4) [7]. The myriad of processes adversely affected by extreme temperatures include: meiotic division in the androecium (anthers and filaments) and gynoecium (style and ovaries), stylar exertion, morphological development in the anthers, pollen germination and tube growth, fertilization, as well as pollen and ovule viability [46]. Increasing temperatures above 27 °C are associated with fruit yield losses and a rise in parthenocarpy, with greater consequences seen for pollen development than the ovules [46]. Heat stress is less deleterious to postfertilization processes [46]. There can be adverse effects on pollen production, dehiscence and ovule viability when night temperatures exceed the range of 17–24 °C, although there is a degree of cultivar variability that remains under explored [47].



**Figure 4.** The relationship between environment and pollination success. As the environmental conditions move away from the optimum conditions, pollination outcomes rapidly diminish [46].

Agronomy **2022**, 12, 518 7 of 20

Extremely high temperatures (>34  $^{\circ}$ C) affect microsporogenesis, which reduces pollen number and decreases viability [8,47]. The androecium is most sensitive to heat stress 7–15 d before anthesis as this coincides with tissue differentiation in the anther, and meiotic division [48]. Abnormalities in morphological development of the anther tissues affect pollen rupture characteristics, which often reduces the amount of pollen that is released, and subsequent fruit set [8,48]. Extremely high temperatures may also impair gametogenesis, which tends to be less sensitive than microsporogenesis [8].

Moderately high temperature (>27  $^{\circ}$ C) does not necessarily reduce meiotic divisions, however pollen grains are less viable from a reduction in carbohydrate supply during microsporogenesis [8]. Under more optimal conditions, dehiscence is initiated by the rupture of endothelium cells within the anther, during the rapid expansion of the maturing pollen grain. Moderately high temperatures that produce irregularly shaped pollen, attenuated by low carbohydrate availability, will result in dehiscence failure. Additionally, under these conditions, stylar carbohydrate provision is insufficient to sustain adequate pollen tube growth [8].

Lower temperatures (<17  $^{\circ}$ C) were found to increase the number of floral organs with multiplication and fissure of larger primordia [8]. Anther fusion was also prevented at lower temperatures, which attenuated the structure of the staminal cone, limiting dehiscence and pollen release. An increase in heterostyly (a polymorphism in style length between flowers of the same species), and retarded growth of pollen tubes, was associated with reduced pollination outcomes. Generally, female organ viability was not impaired by extreme low temperatures to the same extent as the male organs [8].

Low light is associated with low auxin production, which retards floral structure development and creates high rates of flower abscission [49]. Light intensity and temperature determine the availability of assimilates, which impact pollen viability and sex organ development [8,50,51]. Additionally, low light and moderately high temperatures are associated with heterostyly, which impacts the rate of self-fertilization [7,51].

Pollen production increases with soil moisture in water-scarce environments, as the number of pollen mother cells is pre-determined during primordia development [52]. Relative humidity (RH) is pertinent to pollen release and stigma receptivity [8]. Acutely high RH (>70%) was shown to increase pollen adhesion within the anthers, which reduced pollen release. When the RH >70% was sustained for >24 h flower abscission was enhanced, while higher night humidity only limited flower opening [8]. When the RH was <70% coupled with temperatures outside the optimal range of 17–24 °C pollen adhesion to the stigmatic surface was reduced. Moreover, low RH and high temperatures cause stigmatic drying, which impairs pollen receptivity [8,9]. Extreme temperature events negatively impact the formation of gametes and tissue development of the sexual organs, which is detrimental to the process of pollination. Similarly, fluctuating light and moisture outside of the optimum range was shown to adversely affect floral morphology and fertilisation events. Improved pollination (from bees or artificially) and CO<sub>2</sub> enrichment are methods that can help ameliorate unfavourable climatic conditions [17].

## 5. Natural Pollination Methods and Ecosystem Benefits

Ecosystem services are the benefits human beings derive from ecological interactions—such as in bee-mediated pollination [53]. Tomato pollination influences crop yield, and so is a critical process ecosystem benefit that requires further understanding [20]. Animal pollination (zoophily) is responsible for 35% of total global production of pollinated crops, whilst 60% of global production comes from wind pollination (anemophily) (5% is unknown) [53]. Although zoophilous crops cover less cultivated area and produce less total volume than anemophilous crops, they produce greater revenue per unit area [54]. Pollination benefits to yield are also impacted by agronomic and environmental conditions that modulate plant growth [55]. Tamburini and colleagues showed that assisted pollination can help perennial and indeterminate plants (some tomato varieties are indeterminate) maintain yields under abiotic stress. They were able to demonstrate that perennial and indeterminate plants could

Agronomy 2022, 12, 518 8 of 20

adequately re-allocate substrates to maintain reproduction when they were stressed, which impacted management decisions on pollination services [56].

Tomatoes have hermaphroditic flowers in which pollen acquisition acts as an attractant for insect pollinators [14]. Self-fertilisation of tomatoes is improved by facultative pollination from wind or insect visitation that stimulates pollen release from their poricidal anthers [14,56]. That is, anemophily can increase the success of pollination events in the absence of, or with the variability of, biotic vectors such as bees [57]. It is passive and strongly affected by external conditions such as moisture and wind speed and is typical of open and dry environments. Grasses have the typical morphology of anemophilous plants with their reduced perianth and dry pollen. Field tomatoes can be anemophilous under suitable conditions [57].

Biotic pollinators vastly increase the success of pollination outcomes for tomatoes, although a decline in land suitability, and subsequent insect biodiversity, from agricultural intensification has caused a decline in pollinator availability [53]. Economic valuation of interspecific pollinator interactions shows that conservation of wild bees buffers the detrimental effects of commercial pollinator scarcity (e.g., the honeybee) [58]. Strategies that conserve nesting habitats in close proximity to tomato field crops are important as a gradient from maximum pollination to minimum pollination can occur over less than a 1 km range [58].

Effective pollen foraging by insects reduces pollen availability for fertilization [12]. Thus the pollen restriction mechanisms of tomato enable the plant to match the abundance and pollen transfer efficiency of the endemic pollinators [10]. Floral mechanisms that allow restriction can be grouped as (a) packaging—that periodises pollen production so that only a proportion of its total reserve is available to pollinators at any one time; and (b) dispensing—that controls the proportion of pollen a pollinator is able to remove [12].

Many bee species are voracious foragers, which diminishes the benefits to plant reproduction upon each subsequent visit [12]. Bees can determine pollen availability from each flower, allowing them to optimise their grooming habits to maximise acquisition. Poricidal anthers (those that open by a terminal pore, as in tomato) do not expel pollen from incidental contact, which would be wasteful, but require the 'buzz' of correct sonication for pollen release [12]. In essence, this morphology filters the taxa able to extract pollen through vibrations, as a means of ensuring its pollinators are effective at transmitting its gametes to the appropriate destinations [59]. When visits decrease, the pollen released per extraction is increased, as a compensatory mechanism [12]. Pollen reward is largest upon the first visit, but multiple or extended visits are necessary for complete extraction. Because of this, bees spend more time on newly opened flowers [59].

The amount of pollen released can increase with higher vibration velocities when artificially simulated [59]. In terms of the poricidal anther dispensing mechanisms, the vibration frequencies used by bees are likely to expel less pollen compared to higher optimal mechanical frequencies that are unattainable by a bee. Field tomatoes are generally more sensitive to wind stimulation, which allows for adequate pollination outcomes [14]. Some studies have shown improved fruit set and quality (e.g., size, weight and seed set) from artificially pollinated tomatoes compared with field controls, which may account for enhanced production/m² in controlled-environment horticulture [56,60]. Understanding the natural pollination mechanisms of the tomato plant can allow management decisions to support these processes and inspire novel concepts pertaining to these mechanisms that may enhance control and automation in protected settings.

## 6. Sustainability, Diversity and Utilization of Native Bee Pollinators

Field tomatoes are predominantly wind pollinated so it is extremely challenging to estimate the value of bee pollination to tomato production [61]. Multiple studies have shown bee pollinators to be of value to field crops, such as [61], whereas [62] found they were of little benefit. More recent studies reported that field tomatoes pollinated by the native blue-banded bee (were 21% larger than similar wind-pollinated tomatoes [56]. This

Agronomy **2022**, 12, 518 9 of 20

study emphasises the importance of maintaining abundant and diverse bee communities to offer their pollination services to agriculture.

Several farming practices are harmful to local apifauna [63]. Global bee populations have been in decline as a result of reckless pesticide use, habitat loss and fragmentation, and the spread of Varroa mite (*Varroa destructor*) with reared pollinators [64]. Climate modelling studies have shown that, due to harmful farming practices, the bee habitats of Brazil and the main Brazilian tomato production areas may no longer overlap in the future, reducing production [65]. Bee diversity is a better predictor than bee abundance for crop production, as pollination efficiency is improved by species interaction [63]. Wild bee populations may vary dramatically from year to year, so the design of management plans must focus on maintaining diversity [61].

The lack of pollen vectors indoors necessitates intervention to improve pollination outcomes [5]. Methods that are currently employed are trellis tapping, wand pollination, air gun pollination and the use of reared pollinators [5]. Pollination by bumblebees (*Bombus terrestris* or *B. impatiens*) can increase fruit weight by 74% compared with nonpollinated greenhouse tomatoes [14], which is why 95% of commercially reared bumblebees are used in the greenhouse tomato industry [66]. Bumblebees offer the greatest cost benefit ratio when compared with other pollination methods [5,67]. A single bee is capable of pollinating up to 500 tomato plants (or 250 m²) per day [16]. This means that in a greenhouse, about 10–15 colonies/ha would be needed, depending on flower density [16,67]. Colony distribution is important because pollen collection by bees is greatest within 50 m of the colony and over-visitation can cause malformed fruit [16,67].

Studies have shown that bee-pollinated tomatoes perform better across a variety of consumer market traits and are produced at a lower cost compared to mechanically pollinated fruits [67,68]. Despite this, the indoor tomato industry in Australia predominantly uses hand pollination as bumblebees are prohibited [14]. Importation of commercially reared bumblebees is not permitted by the Australian Government (Environment Protection and Biodiversity Conservation Act 1999) due to a range of potential detrimental effects of their pollination activities on natural and agricultural ecosystems [5].


Native solitary bees are being investigated for commercial rearing and have been shown to sonicate comparably to bumblebees [5]. Identified native alternatives, *Amegilla chlorocyanea* and *A. zonata*, have been shown to increase tomato production ~20% above that achieved by artificial pollination [19,56]. A stocking rate of about 280 nesting females/ha would be required, which is lower than for bumblebees. However, the stocking rate varies with the tomato cultivar [19]. Currently, utilization of native bees is impractical due to the difficulties in rearing selected species at commercial scales, and the incompatibility of the insects' life histories with greenhouse design [14].

Artificial buzz pollination has been shown to increase fruit weight by 28% compared with non-pollinated controls [14]. However, this costs the Australian tomato industry ~AUD 25,000/ha/year in manual labour [6]. Mechanical pollination is performed routinely (typically 3 times a week) whereas several different bees may visit each flower, so there are potentially multiple visitations each day [17]. The disparity in frequency helps to explain the significantly heavier fruit produced by bee pollination. Pollinating by hand may miss optimal pollination conditions or under-stimulate some flowers highlighting the need for further research and innovation.

## 7. Buzz Pollination Mechanics

Pollination involving vibrations is called buzz pollination or sonication. It is a method of collecting and incidentally spreading pollen, employed by approximately half of all bee species to a diverse range of angiosperms [13,22]. Functional specialisation in the male physiology of some species necessitates sonication for pollen release (Figure 5) [13]. These structures, which include poricidal anthers (Figure 5), serve as dispensing mechanisms that divide their gamete resources amongst pollinator visits and thereby maximise the chance of dispersal by a variety of pollinators [24].

Agronomy 2022, 12, 518 10 of 20



**Figure 5.** Stylised diagram of a bee buzzing a tomato flower. Bumblebees grasp the anther cone with their mandibles and vibrate their thorax. The mechanical and acoustic vibrations accelerate movement of the poricidal anthers to release pollen that can self-pollinate the tomato flower [13].

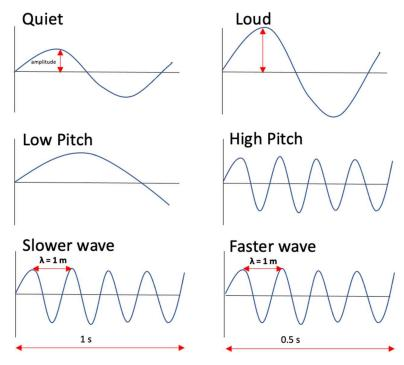
The precise mechanism of buzz-mediated pollen ejection is not fully understood, but current knowledge suggests centrifugal forces from anther excitation by a pollinator imparts kinetic energy onto pollen grains that results in elastic collisions and subsequent pollen ejection from the apical pore [20]. Furthermore, it has been theorised that triboelectric charging (the electrification of a pollen grain when it is separated from another material with which it made contact) between the pollen grains and the anther walls may also play a significant role in pollen expulsion, although no direct evidence has been found to confirm this mechanism [69]. The combination of centrifugal, kinetic and electrostatic forces is the most likely outcome of sonication that facilitates pollen release [13].

Buzz pollination was initially thought to involve both substrate-borne and acoustic components [11], although more recent studies have revealed that auditory feedback from sonication is a by-product of thoracic vibrations rather than a direct contribution to pollen release and that energy transmission to the flower is by physical contact [21]. Acoustic and substrate-borne vibrations do not share the same properties in energy transfer to the anther [13]. Vibrations of the same frequency do not have equivalent energy outputs as they may have varied amplitudes of displacement (the magnitude of a wave property), acceleration, or velocity (Figure 6). This fact is pertinent to the force a bee can create through vibration, which has implications for the amount of energy transmitted to the flower and the resulting pollen release [13,20]. The physiological range of frequencies created by bees (e.g., 240–400 Hz) has a relatively modest effect on pollen release, whereas artificially produced frequencies (e.g., 450–1000 Hz) have been shown to extract twice the amount of pollen compared to that produced by a bee [12].

Vibrations are not equally transmitted through different floral structures or spatial axes, although the dominant frequency of a vibration is conserved when it is transmitted through the different structures. Variation in transmittance between structures may indicate that the application strategy can influence the magnitude of the vibration and the resultant pollen release [22]. The amplitude experienced by the anthers can be 400% greater than the input amplitude experienced at the receptacle of the flower, which suggests that the anthers amplify the amplitude of input vibrations, whilst the frequency remains unchanged [22,70]. The apical pores therefore experience more intense forces than the distal components of the flower and pollen ejection can be influenced by peak amplitude, whilst frequency had no directional influence over pollen release. Finally, the buzz duration was found

Agronomy 2022, 12, 518 11 of 20

to be positively correlated with pollen release, which could be a method to overcome morphological limitations that limit amplitude [22,70].



**Figure 6.** The variable properties of a soundwave. Amplitude is the maximum distance of displacement for a vibrating particle from its mean position, so as amplitude increases the volume of a sound increases (**top row**); as frequency increases so does pitch (**middle row**). Velocity is a measure of distance over a period of time (m/s), whereas acceleration is the change in velocity over a time period ( $m/s^2$ ). In the **bottom row**, the velocity of the left wave is 4 m/s, whereas the velocity of the right wave is 8 m/s. The change in speed to transition from the left to right wave would require an increase in acceleration.

The effects of each vibrational component on pollen release can be distinguished. The effect of frequency on pollination increased when amplitude, as velocity, was a covariate, but the effect decreased when amplitude, as acceleration, was the covariate [13]. This implied pollen release was influenced by a combination of vibrational characteristics, so studying the sound component variables in isolation cannot fully describe the forces transmitted to the pollen grains by a pollinator. In contrast, the acceleration amplitude experienced by the floral structure can be influenced more by the inter-species variance in floral mechanical properties of the plant opposed to variation of the applied vibration associated with morphological traits (e.g., as body size) of the pollinator [71].

Greater pollen removal per visit has diminishing returns for the probability of pollen dispersal, thus plants restrict the amount of pollen release per visit to spread the risk of dispersal to several pollinators [70]. Conversely, bumblebees aim to maximise pollen extraction per visit through single continuous vibrations of a few seconds or multiple vibration pulses of ten-hundreds of milliseconds each [13,70]. Bumblebees will adjust their sonicating behaviour to circumvent the frequency restrictions imposed by poricidal anthers [70]. Asynchronous flight muscles, usually responsible for wing movement, form part of a resonant system that varies vibrational frequency depending on the mass it is driving. Preventing wing movement reduces the mass imposed on the system so the vibrational frequency can be increased [24]. It was suggested that larger bumblebees are able to produce greater peak amplitudes, which allows better pollen extraction [70], although it was also found that body size was poorly correlated to the acoustic components of floral vibration [71]. Size-dependent specialization in foraging communities has been observed by morphologically similar individuals selecting flowers that allowed efficient

Agronomy **2022**, 12, 518 12 of 20

and maximal pollen extraction [70]. Bees have also been observed manipulating their visitation habits, through frequency and duration of vibration, when they become familiar with the characteristics of a certain plant species [13].

Different bee species produce different vibrational displacements (Figure 6) even though frequency may be the same [71]. Vibration frequencies show a large degree of intra- and inter-species variation [13]. A study examining the sonicating behaviours of the Australian blue-banded bee and North American bumblebee (*Bombus impatiens*) found that the blue-banded bee sonicated at a higher frequency (e.g., ~350 Hz) when compared with the bumblebee of (e.g., ~240 Hz) [24]. The bumblebee tended to spend more time at each visitation, although the duration of individual sonications was similar. The two sonicate by slightly different mechanisms, with the blue-banded bee tapping the anther cone with its head at high frequencies generated by its resonant system, whereas the bumblebee grasps the staminal cone with its mandibles and vibrates it with its thorax. The shorter duration of each visit and higher average frequency of sonication may increase its pollination efficiency within the greenhouse [24]. As such, the blue-banded bee might be a viable alternative to bumblebees for greenhouse tomato pollination in Australia.

#### 8. Mechanical and Other Artificial Pollination Strategies

Contemporary methods used by commercial growers to artificially pollinate tomatoes include trellis-tapping, vibration probes (tuning fork/vibration wand) and air guns [5]. Vibrating probes can be used to oscillate the staminal cone to elicit pollen expulsion (Figure 7) [20]. Artificial vibrations of individual inflorescences have been reported to increase fruit weights by 10–17% in open field systems [72] and overall fruit yield by 75% in greenhouse production [25], when compared with non-treated controls. Electric toothbrushes (Figure 7) have also been reported to achieve comparable results to tuning fork treatments, noting that the effect of frequency on pollination outcomes was negligible but was more dependent on the buzzing duration and plant species [73].

Some studies concluded that artificial pollination was inferior to bee pollination, across all pollination outcomes [67,74]. In contrast, a comparative study of mechanical-stimulated pollination, using a vibrating wand, and bee pollination, found that artificial and bee pollination treatments were not significantly different when pollen production was not limited by environmental constraints [17]. It was found that in cases of severe weather conditions bee pollination was superior, likely due to the greater number of visits per flower compared with the three treatments per week of mechanical vibrations. When mechanical pollination was repeated, the pollination outcomes, such as seed number and fruit weight, were not statistically distinguishable between treatments. Similarly, when pollen production was not limited, bee and artificial pollination had comparable outcomes [75,76].

Trellis tapping (Figure 7) is a similar mechanism of mechanical stimulation that has also been shown to increase the number of seeds/fruit in five hybrid tomato cultivars when conducted for 5 s and twice-daily during anthesis [77]. Increased fruit production (t/ha) by 34% was also observed when compared with untreated controls, but this was 15% less than bumblebee-pollinated tomatoes [78]. Other studies investigating tomatoes and eggplants (also buzz-pollinated) also found that tapping of the trellis wires improved fruit set and seed number compared with untreated plants, however the effects were significantly inferior compared with bee pollinated trials [79,80]. Conversely, studies using other Solanaceae crops (eggplants and sweet peppers) found no significant effect of trellis tapping on seed set and fruit weight, across multiple cultivars and treatment groups (e.g., untreated plants, and indoor and outdoor grown crops) [72,81]. The efficacy of the technique seems to vary across cultivars and growth environments, with different costs to the industry (Table 2).

Agronomy **2022**, 12, 518 13 of 20

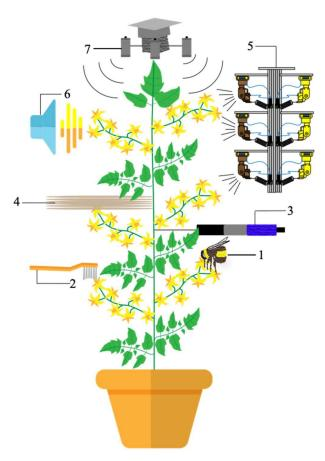


Figure 7. Stylised image showing different pollination techniques utilised in the tomato protected-cropping industry: (1) Natural buzz by bees can effectively pollinate multiple tomato flowers within a protected environment; (2) The electric toothbrush can mechanically stimulate individual flowers making it effective for cross-pollination breeding programs; (3) A tuning fork or wand placed below the floral truss can vibrate the entire truss leading to efficient pollination; (4) Wooden sticks tapped onto trellis strings multiple times will force plant vibrations leading to effective pollination of many trusses and flowers; (5) Commercial robotic devices have been engineered to eject pulses of air that mechanically shake the floral truss leading to targeted pollination of flowers in a high throughput manner; (6) Acoustic speakers could be commercially developed to emit sonic waves that accelerate floral movement without physical contact and trigger successful pollination of an entire floral truss; (7) Robotic drone technology has been developed to force mechanical air movement of specific intensity above the crop leading to pollination of upper floral trusses.

**Table 2.** Relative costs of commercial pollination techniques in Australia. The degree of human involvement required to operate the pollination technique is strongly linked to cost, with more involvement increasing cost. Previous costs associated with insect pollination [82], electric toothbrush and buzz probe [6], and trellis trapping (AUD 26/h:  $3 \text{ h} \times 3 \text{ days/week} \times 46 \text{ weeks}$ ) are estimates only for comparison purposes.

Pollination Technique	Cost to Industry
Insect pollination	Moderate (~AUD 9300/ha/year)
Electric toothbrush	High (~AUD 25,000/ha/year)
Buzz probe	High (~AUD 25,000/ha/year)
Trellis tapping	Moderate (~AUD 10,764/ha/year)

Air jet pulses were shown to increase the effectiveness of pollination in tomato flowers as air velocity increases [26]. Flowers being tested had a natural frequency (22 Hz) in their test range of 5–60 Hz, however this was specific to variety and the prevailing conditions.

Agronomy **2022**, 12, 518 14 of 20

It was concluded that the vibrating wand was more effective than the air treatment, but both had a more significant effect than the untreated control, and that pulse frequency of air jets was a critical parameter in determining fruit size. It was suggested that the air treatment was feasible and that three pulses per inflorescence was sufficient to induce satisfactory pollination [26]. In most studies, labour cost of mechanical stimulation appears to be the major concern, with a] estimated labour requirement to be in the vicinity of 12 person h/ha [75]. The development of new precision technologies (e.g., drones and robots) that dispel air can enable flower movement and might lower manual labour costs (Figure 7). With the sensory attributes of a tomato being positively related to seed number, it was found that a panel of untrained test subjects preferred the taste of bee-pollinated tomatoes over mechanically vibrated tomatoes [68]. Clearly, more research is needed to understand the postharvest effects from artificial pollination technologies.

Acoustic turbulence and mechanical vibration were proposed to be the components of sonication that initiate pollen movement in the anther [11]. To investigate the effect of sound the anther apparatus as a non-uniform cantilever beam with associated structural coefficients and found that the optimum stimulatory frequency was that which was equal to the natural frequency of the structure. Experimental results showed that application of 4.5 kHz, which was closest to the natural frequency, outperformed the other test frequencies (15, 12 and 9.9 kHz) by producing larger fruit [11]. The interplay of frequency and acceleration is attributed to the mechanism that determines the metering rate of poricidal anthers [23]. In a sinusoidal vibration, the vibration force acting on a particle (in this case a pollen grain), is proportional to the acceleration (as force = mass  $\times$  acceleration), whilst frequency determines the time that a force may act on the particle, and hence low frequency vibrations with comparative accelerations to higher frequencies, will produce larger displacements [23]. Thus, the magnitude of the acceleration is as critical to the mechanism as frequency. When the structure has a low damping property, vibrating the structure at its natural frequency drastically increases the displacement [23]. This phenomenon was observed and indicated that the elasticity and shear modulus were both highly dependent on cell turgor pressure and were variable properties that contributed to vibration transmission through the anther [11]. This reveals that there is a wide variation in the degree of damping amongst anther cones [23]. In the study by DeTar et al. (1968), it was found acoustic vibrations at 4.5 kHz and 155 dB produced 75% fruit set, which was less than the fruit set of hand pollinated controls. They concluded that the acoustics most likely scattered loosely packed pollen from the anther locule, instead of initiating anther rupture and pollen ejection. Future research will be necessary to determine the utility of speakers to emit acoustic waves as a precision pollination technology within the tomato cropping industry.

Despite the promise of these results, worker health and safety must be considered for the successful application of the technology. It is generally cited by numerous health organisations, including the United States Occupational Safety and Health Association and the World Health Organisation, that the permissible exposure level to sound should not exceed 85 dB for 8 h per day (in the range of 4-6 kHz), above which noise induced hearing loss begins [83]. Damage to the cochlear hair cells depends on sound pressure level (measured in dB) and duration of exposure, with the effect being cumulative [84]. Decibels are a logarithmic measurement, which means a 15 min exposure to 100 dB is approximately equivalent to 8 h exposure to 85 dB [84]. The frequency of the sound wave modulates the sound pressure level and exposure time that is sufficient to cause damage [85]. Generally, the permissible sound pressure level exposure will decrease as frequency decreases, with headaches and nausea being reported from extended exposures to 16 kHz at 80 dB [85]. These safety concerns need to be addressed before wide-spread uptake of artificial acoustic or air jet technologies can be adopted within a commercial workplace. Additionally, consideration must be given to any associated socioeconomic impacts caused by the redundancy of hand-pollination jobs due to their automation. With

Agronomy **2022**, 12, 518 15 of 20

many of these technologies still at the point of inception, it is difficult to gauge the relative impact of each.

### 9. Precision Robotic Pollination Technology

Handheld mechanical pollination devices are a suitable alternative to bee pollination in tomatoes, however the associated labour costs are prohibitive to large-scale industry applications (Table 2). Assisted pollination in the tomato industry consists of inspection and precision practices, which are currently carried out by humans, which may lead to missed opportunity or pollination latency. As a subset of artificial intelligence, robotic machine learning is currently being trialled in multiple industries, such as the oil palm industry, for utility in autonomous pollination systems, as it provides efficient and cost-effective services (Figure 7) [86]. Machine learning can solve large non-linear problems autonomously, in real-time, from multiple datasets and sources [86]. Wireless sensor networks consisting of multiple nodes collecting environmental data, such as humidity and temperature, can be mounted to autonomous vehicles that communicate and process data independently [87] (Figure 7). This idea of integrating RGB (red, green and blue light) sensor information with meteorological data has been demonstrated in the wine grape industry to quantify the number of flowers on a vine and correlate it to final yield. A mobile sensing platform at night used to capture RGB images of the grapevine canopy were then computed by an algorithm developed through the Convolutional Neural Network (CNN) using SegNEt architecture [88]. A correlation coefficient (R<sup>2</sup>) of 0.91 between detected number of flowers and the actual number was achieved, and a coefficient of 0.70 was achieved for estimated number of flowers and final yield. The technology required for robotic autonomy exists, and algorithms that make it applicable for agricultural use have been developed and are constantly improving. Novel methods currently under trial for robotic pollination in the tomato industry include the air jet originally proposed by [26] (Figure 7). However, there are concerns for the air jet technology because it may facilitate the spread of windborne fungal pathogens that are economically detrimental to production (Table 3) [89]. Modern technology and advanced research methods that can potentially automate precision pollination devices would be particularly valuable for the Australian protected-cropping industry, as the importation of commercial bumblebees is still prohibited in Australia. Further research is needed to understand the mechanics of poricidal pollen ejection to create viable technologies that cause effective pollen release under different environmental conditions (Table 3). Such research requires interdisciplinary collaboration among plant scientists, engineers, and industry cooperation to levy funding that can advance pollination efficacy for the Australian tomato industry.

**Table 3.** Advantages and disadvantages of the different techniques available to pollinate tomato flowers in the protected-cropping industry.

Pollination Technique	Advantages	Disadvantages
Insect buzz	High efficacy, low labour requirement	No bumblebees in Australia, rely upon native bees
Tuning fork or probe wand	High efficacy, can pollinate neighbouring floral truss effectively	High labour cost, restricted to only trusses near the placement of the probe
Trellis tapping	Moderate efficacy, low labour requirement, pollinates multiple trusses quickly	Moderate labour cost, may not pollinate all trusses, requires multiple tapping per week
Air jet pulse or wind movement	Moderate/low efficacy, prevision for precision robotic automation	Requires moderate capital investment, may contribute to foliar pathogen spread
Acoustic waves	Moderate/high efficacy, prevision for precision robotic automation	Not yet proven, requires capital investment, possible health and safety concerns due to noise.

Agronomy **2022**, 12, 518 16 of 20

#### 10. Conclusions and Future Prospects

Glasshouse tomato production in Australia is predominantly aimed at the fresh fruit market. Protected cultivation enables production output and efficiencies unattainable by field production, which serve as contributing factors to its rapid expansion. However, indoor production reduces the opportunity to utilise natural insect or wind pollinators. Alternative methods are necessary to increase flower pollination and fruit productivity as well as quality. Artificial manual pollination has been estimated to cost the Australian indoor tomato growing industry AUD 25,000/ha/year and the utilisation of robotic precision pollination technologies has the potential to revolutionise the industry (Table 3).

Tomato flowers have poricidal anthers that require specific frequencies achievable by mechanical or acoustic stimulation that can accelerate pollen expulsion. The success of tomato pollination is correlated with larger fruit size, as fertilised ovules that become seeds, produce growth regulators that increase the fruit's demand for assimilates. Tomatoes are adapted to acquire the necessary vibration stimulation from insects, particularly bees capable of sonication, wind movement, and mechanical vibration. Pollination can be affected by environmental conditions that limit plant growth and development. Temperature extremes reduce the assimilates available for reproduction, which can result in impotent gametes or malformed sexual structures that are not conducive to typical pollination pathways. Similarly, nutritional, and hydrological limitations to the plant impose stress effects that abate sexual performance, and ultimately affect the amount and quality of fruit.

Assisted pollination, via mechanical contact or contactless acoustic treatment can improve crop production compared with untreated controls and is somewhat comparable to that achieved by natural bee-induced pollination. Various methods have been trialled in the industry, although many have practical and financial constraints. Buzz-probe and trellistapping treatments have similar efficacies but are manual-labour intensive. Air jet pulses are an improved mechanical treatment that have precision automation potential when coupled with environmental sensors. Acoustic treatments might emulate the frequency of bee sonication to elicit pollen expulsion from the anther. It is envisioned that acoustic pollination technologies could facilitate precision robotic automation of self-pollination in crops such as tomato and strawberry, thereby advancing the productivity of the Australian protected-cropping industry.

**Author Contributions:** C.I.C. and A.D. conceived the review. S.A., A.D. and C.I.C. designed figure concepts. S.A. prepared figure artwork. A.D. was supervised by C.I.C., B.M.S., P.K. and N.W.M.W.; S.A. was supervised by C.I.C., C.-H.W. contributed to the literature review on acoustic pollination techniques. All authors have read and agreed to the published version of the manuscript.

**Funding:** The authors acknowledge the financial and other support of the Future Food Systems Cooperative Research Centre (CRC), established, and supported under the Australian Government's CRC Program. The CRC Program supports industry-led collaborations between industry, researchers, and the community. This review article has been prepared using funding provided by the CRC and Perfection Fresh (P2-010) under a project titled "Advancing an acoustic-induced pollination solution for protected-cropping" awarded to Christopher Ian Cazzonelli (WSU) and Chun-Hui Wang (UNSW).

**Institutional Review Board Statement:** Not applicable.

**Informed Consent Statement:** Not applicable.

Data Availability Statement: Not applicable.

**Acknowledgments:** We thank Troy Topp and Naresh Singh from Perfection Fresh (Australia Pty Ltd. (Homebush, Australia)) for their valuable discussions and sights into pollination strategies utilised in the Australian tomato protected-cropping industry. We thank the reviewers for their valuable feedback and editing that has contributed to improving the quality of this review.

Conflicts of Interest: The authors declare no conflict of interest.

Agronomy **2022**, 12, 518 17 of 20

#### References

 Anon. Agricultural Commodities, Australia. Available online: https://www.abs.gov.au/statistics/industry/agriculture/ agricultural-commodities-australia/latest-release#data-download (accessed on 25 May 2021).

- Anon. Growing Protected Cropping in Australia to 2030. Available online: https://protectedcropping.net.au/wp-content/uploads/Protected-Cropping-2030-140120.pdf (accessed on 25 May 2021).
- 3. Hadley, D. Controlled Environment Horticulture Industry Potential in NSW. Available online: https://www.une.edu.au/\_\_data/assets/pdf\_file/0010/174565/controlled-environment-horticulture-industry-potential-hadley.pdf (accessed on 25 May 2021).
- 4. Nitsch, J. Plant hormones in the development of fruits. Q. Rev. Biol. 1952, 27, 33–57. [CrossRef] [PubMed]
- 5. Hogendoorn, K.; Gross, C.L.; Sedgley, M.; Keller, M.A. Increased tomato yield through pollination by native Australian *Amegilla chlorocyanea* (Hymenoptera: Anthophoridae). *J. Econ. Entomol.* **2006**, *99*, 828–833. [CrossRef] [PubMed]
- 6. Connellan, G.; Parks, S. The Australian greenhouse industry–meeting the challenges. In Proceedings of the XXIX International Horticultural Congress on Horticulture: Sustaining Lives, Livelihoods and Landscapes (IHC2014): 1107, Brisbane, Australia, 17–22 August 2014; pp. 37–44.
- 7. Johnson, S.; Hall, W.C. Vegetative and fruiting responses of tomatoes to high temperature and light intensity. *Bot. Gaz.* **1953**, *114*, 449–460. [CrossRef]
- 8. Karapanos, I.C.; Mahmood, S.; Thanopoulos, C. Fruit set in solanaceous vegetable crops as affected by floral and environmental factors. *Eur. J. Plant Sci. Biotechnol.* **2008**, *2*, 88–105.
- Smith, O. Relation of temperature to anthesis and blossom drop of the tomato, together with a histological study of the pistils. J. Agric. Res. 1932, 44, 183–190.
- 10. Castellanos, M.C.; Wilson, P.; Keller, S.J.; Wolfe, A.D.; Thomson, J.D. Anther Evolution: Pollen Presentation Strategies When Pollinators Differ. *Am. Nat.* **2005**, *167*, 288–296. [CrossRef]
- 11. DeTar, W.R.; Haugh, C.; Hamilton, J. Acoustically forced vibration of greenhouse tomato blossoms to induce pollination. *Trans. ASAE* **1968**, *11*, 731–0735. [CrossRef]
- Harder, L.D.; Barclay, R.M.R. The Functional Significance of Poricidal Anthers and Buzz Pollination: Controlled Pollen Removal From Dodecatheon. Funct. Ecol. 1994, 8, 509–517. [CrossRef]
- 13. Vallejo-Marín, M. Buzz pollination: Studying bee vibrations on flowers. New Phytol. 2019, 224, 1068–1074. [CrossRef]
- Cooley, H.; Vallejo-Marín, M. Buzz-Pollinated Crops: A Global Review and Meta-analysis of the Effects of Supplemental Bee Pollination in Tomato. J. Econ. Entomol. 2021, 114, 505–519. [CrossRef]
- 15. van Ravestijn, W.; van der Sande, J. Use of Bumblebees for the Pollination of Glasshouse Tomatoes. In Proceedings of the VI International Symposium on Pollination, Leuven, Belgium; 1991; pp. 204–212. [CrossRef]
- 16. Morandin, L.; Laverty, T.; Kevan, P. Bumble bee (Hymenoptera: Apidae) activity and pollination levels in commercial tomato greenhouses. *J. Econ. Entomol.* **2001**, *94*, 462–467. [CrossRef] [PubMed]
- 17. Pressman, E.; Shaked, R.; Rosenfeld, K.; Hefetz, A. A comparative study of the efficiency of bumble bees and an electric bee in pollinating unheated greenhouse tomatoes. *J. Hortic. Sci. Biotechnol.* **1999**, 74, 101–104. [CrossRef]
- 18. Anon. A Weedy Problem. Available online: https://weeds.org.au/overview/ (accessed on 10 December 2021).
- 19. Hogendoorn, K.; Coventry, S.; Keller, M.A. Foraging behaviour of a blue banded bee, Amegilla chlorocyanea in greenhouses: Implications for use as tomato pollinators. *Apidologie* **2007**, *38*, 86–92. [CrossRef]
- 20. Buchmann, S.L.; Hurley, J.P. A biophysical model for buzz pollination in angiosperms. J. Theor. Biol. 1978, 72, 639–657. [CrossRef]
- 21. Cocroft, R.B.; Rodríguez, R.L. The behavioral ecology of insect vibrational communication. *BioScience* **2005**, *55*, 323–334. [CrossRef]
- 22. Brito, V.L.G.; Nunes, C.E.P.; Resende, C.R.; Montealegre-Zapata, F.; Vallejo-Marín, M. Biomechanical properties of a buzz-pollinated flower. R. Soc. Open Sci. 2020, 7, 201010. [CrossRef]
- 23. King, M.; Buchmann, S. Sonication dispensing of pollen from Solanum laciniatum flowers. *Funct. Ecol.* **1996**, *10*, 449–456. [CrossRef]
- 24. Switzer, C.M.; Hogendoorn, K.; Ravi, S.; Combes, S.A. Shakers and head bangers: Differences in sonication behavior between Australian Amegilla murrayensis (blue-banded bees) and North American Bombus impatiens (bumblebees). *Arthropod-Plant Interact.* **2016**, *10*, 1–8. [CrossRef]
- 25. Ilbi, H.; Boztok, K. The effects of different truss-vibration durations on pollination and fruit set of greenhouse grown tomatoes. In Proceedings of the II Symposium on Protected Cultivation of Solanacea in Mild Winter Climates, Adana, Turkey, 13 April 1993; Volume 366, pp. 73–78.
- 26. Nahir, D.; Gan-Mor, S.; Rylski, I.; Frankel, H. Pollination of tomato flowers by a pulsating air jet. *Trans. ASAE* **1984**, 27, 894–0896. [CrossRef]
- 27. Evans, E. From humble bee to greenhouse pollination workhorse: Can we mitigate risks for bumble bees? *Bee World* **2017**, *94*, 34–41. [CrossRef]
- 28. Mann, L. APTRC: Australian Processing Tomato Research Council: Annual Industry Survey 2018. Available online: https://www.aptrc.asn.au/wp-content/uploads/2019/12/Annual-Industry-Survey-2018.pdf (accessed on 25 May 2021).
- 29. Ashcroft, B. Australian Processing Tomato Grower 2020; Australian Processing Tomato Research Council Inc.: Sydney, Australia, 2020.
- 30. Callaghan, S.; Ferrier, A.; Mann, L.; Morrison, A.; Wright, M. *Annual Industry Survey* 2018. *Australian Processing Tomato Grower* 2018; Australian Processing Tomato Research Council Inc.: North Sydney, Australia, 2018; pp. 7–9.

Agronomy **2022**, 12, 518 18 of 20

31. Badgery-Parker, J.J. Greenhouse Horticulture—Beyond Australia. Available online: https://www.dpi.nsw.gov.au/\_\_data/assets/pdf\_file/0006/119409/greenhouse-horticulture-beyond-australia.pdf (accessed on 25 May 2021).

- 32. Montagu, K. Protected Cropping—Review of Research and Identification of R&D Gaps for Levied Vegetables. Available online: https://ausveg.com.au/app/uploads/technical-insights/VG16083-Protected-cropping-review-Final-Report.pdf (accessed on 25 May 2021).
- 33. Smith, G. Overview of the Australian Protected Cropping Industry. Available online: https://www.graemesmithconsulting.com/images/documents/An%20Overview%20of%20the%20Australian%20Protected%20Cropping%20Industry%20Compatibility%20Mode.pdf (accessed on 25 May 2021).
- 34. Pesaresi, P.; Mizzotti, C.; Colombo, M.; Masiero, S. Genetic regulation and structural changes during tomato fruit development and ripening. *Front. Plant Sci.* **2014**, *5*, 124. [CrossRef] [PubMed]
- 35. Van der Knaap, E.; Chakrabarti, M.; Chu, Y.H.; Clevenger, J.P.; Illa-Berenguer, E.; Huang, Z.; Keyhaninejad, N.; Mu, Q.; Sun, L.; Wang, Y. What lies beyond the eye: The molecular mechanisms regulating tomato fruit weight and shape. *Front. Plant Sci.* **2014**, 5, 227. [CrossRef] [PubMed]
- 36. Takebayashi, N.; Wolf, D.E.; Delph, L.F. Effect of variation in herkogamy on outcrossing within a population of Gilia achilleifolia. *Heredity* **2006**, *96*, 159–165. [CrossRef] [PubMed]
- 37. Falcão, B.F.; Schlindwein, C.; Stehmann, J.R. Pollen release mechanisms and androecium structure in Solanum (Solanaceae): Does anther morphology predict pollination strategy? *Flora* **2016**, 224, 211–217. [CrossRef]
- 38. Rick, C.M.; Holle, M.; Thorp, R.W. Rates of cross-pollination in Lycopersicon pimpinellifolium: Impact of genetic variation in floral characters. *Plant Syst. Evol.* **1978**, 129, 31–44. [CrossRef]
- 39. Kimura, M. Conflict between self-fertilization and outbreeding in plants. Annu. Rep. Natl. Inst. Genet. Japan 1959, 9, 87–88.
- 40. Vallejo-Marín, M.; Walker, C.; Friston-Reilly, P.; Solís-Montero, L.; Igic, B. Recurrent modification of floral morphology in heterantherous Solanum reveals a parallel shift in reproductive strategy. *Philos. Trans. R. Soc. B Biol. Sci.* **2014**, *369*, 20130256. [CrossRef]
- 41. Larson, R.E.; Currence, T.M. The Extent of Hybrid Vigor in F1 and F2 Generations of Tomato Crosses: With Particular Reference to Early Yield, Total Yield, and Fruit Size; Agricultural Experiment Station, University of Minnesota: Minneapolis, MN, USA, 1921.
- 42. Simonne, E.H.; Ozores-Hampton, M. Fertilizer and nutrient management for tomato. In Proceedings of the 2010 FLORIDA TOMATO INSTITUTE, Naples, FL, USA, 8 September 2010; pp. 37–40.
- 43. Goodwin, M. Pollination of crops in Australia and New Zealand. Available online: https://www.agrifutures.com.au/wp-content/uploads/publications/12-059.pdf (accessed on 13 July 2021).
- 44. Warmund, M.R. Pollinating fruit crops. Columbia Univ. Mo. 2007, 3.
- 45. Karlsson, M.G. *Pollination & Fruit Development in Tomatoes*; Cooperative Extension Service, University of Alaska Fairbanks: Fairbanks, AK, USA, 2016.
- 46. Peet, M.; Sato, S.; Gardner, R. Comparing heat stress effects on male-fertile and male-sterile tomatoes. *Plant Cell Environ.* **1998**, 21, 225–231. [CrossRef]
- 47. Rudich, J.; Zamski, E.; Regev, Y. Genotypic variation for sensitivity to high temperature in the tomato: Pollination and fruit set. *Bot. Gaz.* **1977**, *138*, 448–452. [CrossRef]
- 48. Sato, S.; Peet, M.; Thomas, J. Physiological factors limit fruit set of tomato (Lycopersicon esculentum Mill.) under chronic, mild heat stress. *Plant Cell Environ.* **2000**, 23, 719–726. [CrossRef]
- 49. Saito, T.; Ito, H. Studies on the growth and fruiting in the tomato. IX Effects of the early environmental conditions and the cultural treatments on the morphological and physiological development of flowers and the flower drop. *J. Jpn. Soc. Hortic. Sci.* **1967**, *36*, 195–205. [CrossRef]
- 50. Pessarakli, M.M.; Dris, R. Pollination and breeding of eggplants. J. Food Agric. Environ. 2004, 2, 218–219.
- 51. Marr, C.; Hillyer, I. Effect of light intensity on pollination and fertilization of field and greenhouse tomatoes. In Proceedings of the American Society for Horticultural Science, Alexandria, VA, USA, 1 January 1968; pp. 526–530.
- 52. Waser, N.M.; Price, M.V. Drought, pollen and nectar availability, and pollination success. Ecology 2016, 97, 1400–1409. [CrossRef]
- 53. Klein, A.-M.; Vaissiere, B.E.; Cane, J.H.; Steffan-Dewenter, I.; Cunningham, S.A.; Kremen, C.; Tscharntke, T. Importance of pollinators in changing landscapes for world crops. *Proc. R. Soc. B Biol. Sci.* **2007**, 274, 303–313. [CrossRef]
- 54. Ashworth, L.; Quesada, M.; Casas, A.; Aguilar, R.; Oyama, K. Pollinator-dependent food production in Mexico. *Biol. Conserv.* **2009**, *142*, 1050–1057. [CrossRef]
- 55. Tamburini, G.; Bommarco, R.; Kleijn, D.; van der Putten, W.H.; Marini, L. Pollination contribution to crop yield is often context-dependent: A review of experimental evidence. *Agric. Ecosyst. Environ.* **2019**, 280, 16–23. [CrossRef]
- 56. Amala, U.; Shivalingaswamy, T. Role of native buzz pollinator bees in enhancing fruit and seed set in tomatoes under open field conditions. *J. Entomol. Zool. Stud.* **2017**, *5*, 1742–1744.
- 57. Culley, T.M.; Weller, S.G.; Sakai, A.K. The evolution of wind pollination in angiosperms. *Trends Ecol. Evol.* **2002**, 17, 361–369. [CrossRef]
- 58. Nogué, S.; Long, P.R.; Eycott, A.E.; de Nascimento, L.; Fernández-Palacios, J.M.; Petrokofsky, G.; Vandvik, V.; Willis, K.J. Pollination service delivery for European crops: Challenges and opportunities. *Ecol. Econ.* **2016**, *128*, 1–7. [CrossRef]
- 59. Kemp, J.E.; Vallejo-Marín, M. Pollen dispensing schedules in buzz-pollinated plants: Experimental comparison of species with contrasting floral morphologies. *Am. J. Bot.* **2021**, *108*, 993–1005. [CrossRef] [PubMed]

Agronomy **2022**, 12, 518 19 of 20

60. Hanna, H. Assisting natural wind pollination of field tomatoes with an air blower enhances yield. *HortScience* **1999**, 34, 846–847. [CrossRef]

- 61. Greenleaf, S.S.; Kremen, C. Wild bee species increase tomato production and respond differently to surrounding land use in Northern California. *Biol. Conserv.* **2006**, *133*, 81–87. [CrossRef]
- 62. Free, J.B. Insect Pollination of Crops; Academic Press: New York, NY, USA, 1993.
- 63. Macias-Macias, O.; Chuc, J.; Ancona-Xiu, P.; Cauich, O.; Quezada-Euán, J. Contribution of native bees and Africanized honey bees (Hymenoptera: Apoidea) to Solanaceae crop pollination in tropical México. *J. Appl. Entomol.* **2009**, *133*, 456–465. [CrossRef]
- 64. Dorin, A.; Dyer, A.; Taylor, T.; Bukovac, Z. Simulation-governed design and tuning of greenhouses for successful bee pollination. In Proceedings of the Artificial Life Conference Proceedings, Tokyo, Japan, 22–28 July 2018; pp. 171–178.
- 65. Elias, M.A.S.; Borges, F.J.A.; Bergamini, L.L.; Franceschinelli, E.V.; Sujii, E.R. Climate change threatens pollination services in tomato crops in Brazil. *Agric. Ecosyst. Environ.* **2017**, 239, 257–264. [CrossRef]
- 66. Winter, K.; Adams, L.; Thorp, R.; Inouye, D.; Day, L.; Ascher, J.; Buchmann, S. *Importation of Non-Native Bumble Bees into North America: Potential Consequences of Using Bombus Terrestris and Other Non-Native Bumble Bees for Greenhouse Crop Pollination in Canada, Mexico, and the United States*; North American Pollinator Protection Campaign: San Francisco, CA, USA, 2006; p. 35.
- 67. Velthuis, H.H.; Van Doorn, A. A century of advances in bumblebee domestication and the economic and environmental aspects of its commercialization for pollination. *Apidologie* **2006**, *37*, 421–451. [CrossRef]
- 68. Hogendoorn, K.; Bartholomaeus, F.; Keller, M.A. Chemical and Sensory Comparison of Tomatoes Pollinated by Bees and by a Pollination Wand. *J. Econ. Entomol.* **2010**, *103*, 1286–1292. [CrossRef]
- 69. Corbet, S.A.; Huang, S.-Q. Buzz pollination in eight bumblebee-pollinated Pedicularis species: Does it involve vibration-induced triboelectric charging of pollen grains? *Ann. Bot.* **2014**, *114*, 1665–1674. [CrossRef]
- 70. De Luca, P.A.; Bussiere, L.F.; Souto-Vilaros, D.; Goulson, D.; Mason, A.C.; Vallejo-Marín, M. Variability in bumblebee pollination buzzes affects the quantity of pollen released from flowers. *Oecologia* **2013**, 172, 805–816. [CrossRef]
- 71. Arroyo-Correa, B.; Beattie, C.; Vallejo-Marín, M. Bee and floral traits affect the characteristics of the vibrations experienced by flowers during buzz pollination. *J. Exp. Biol.* **2019**, 222, jeb198176. [CrossRef]
- 72. Freitas, P.G.N.; Magro, F.O.; Claudio, M.d.T.R.; Tavares, A.E.B.; Cardoso, A.I.I.; Lanna, N.d.B.L. Plant vibration of american pepper cultivars for fruit production in protected environment with and without closed sides. *Ciência Rural* **2015**, *45*, 1959–1964. [CrossRef]
- 73. Tayal, M.; Chavana, J.; Kariyat, R.R. Efficiency of using electric toothbrush as an alternative to a tuning fork for artificial buzz pollination is independent of instrument buzzing frequency. *BMC Ecol.* **2020**, *20*, 1–7. [CrossRef] [PubMed]
- 74. Banda, H.; Paxton, R. Pollination of greenhouse tomatoes by bees. In Proceedings of the VI International Symposium on Pollination 288, Tilburg, The Netherlands, 27 August 1990; pp. 194–198.
- 75. Shipp, J.; Whitfield, G.; Papadopoulos, A. Effectiveness of the bumble bee, Bombus impatiens Cr.(Hymenoptera: Apidae), as a pollinator of greenhouse sweet pepper. *Sci. Hortic.* **1994**, *57*, 29–39. [CrossRef]
- 76. Di-Giovanni, F.; Kevan, P. Factors affecting pollen dynamics and its importance to pollen contamination: A review. *Can. J. For. Res.* **1991**, *21*, 1155–1170. [CrossRef]
- 77. Higuti, A.R.O.; Godoy, A.R.; Salata, A.d.C.; Cardoso, A.I.I. Produção de tomate em função da" vibração" das plantas. *Bragantia* **2010**, *69*, 87–92. [CrossRef]
- 78. Becherescu, A.; Hoza, G.; Dinu, M.; Iordănescu, O.; Sărac, I.; Popa, D. The impact of different methods used for improving flower bind upon the yield of some tomato hybrids cultivated on mineral wool substrate in industrial greenhouses. *Sci. Pap. Ser. B Hortic.* 2018, 62, 367–378.
- 79. Palma, G.; Quezada-Euán, J.; Reyes-Oregel, V.; Meléndez, V.; Moo-Valle, H. Production of greenhouse tomatoes (Lycopersicon esculentum) using Nannotrigona perilampoides, Bombus impatiens and mechanical vibration (Hym.: Apoidea). *J. Appl. Entomol.* **2008**, 132, 79–85. [CrossRef]
- 80. Kowalska, G. Flowering biology of eggplant and procedures intensifying fruit-set. Acta Sci. Pol. Hortorum Cultus 2008, 7, 63–76.
- 81. Cardoso, A.I.I.; da Cunha Salata, A.; Magro, F.O. Eggplant production in a protected environment with plant vibration. *Aust. J. Crop Sci.* **2015**, *9*, 309–312.
- 82. Carruthers, S. *A Bee's Eye View. Practical Hydroponics and Greenhouses*; Casper Publications: North Manly, Australia, 2004; Volume 77, pp. 24–28.
- 83. Fink, D.; Mayes, J. Too loud! Non-occupational noise exposure causes hearing loss. In Proceedings of the Meetings on Acoustics 180ASA, Acoustics in Focus, Denver, CO, USA, 8–10 June 2021; p. 040002.
- 84. Krug, E.; Alarcos Cieza, M.; Chadha, S.; Sminkey, L.; Morata, T.; Swanepoel, D.W.; Fuente, A.; Williams, W.; Cerquone, J.; Martinez, R.; et al. *Hearing Loss Due to Recreational Exposure to Loud Sounds: A Review*; World Health Organization: Geneva, Switzerland, 2015.
- 85. Fletcher, M.D.; Lloyd Jones, S.; White, P.R.; Dolder, C.N.; Lineton, B.; Leighton, T.G. Public exposure to ultrasound and very high-frequency sound in air. *J. Acoust. Soc. Am.* **2018**, 144, 2554–2564. [CrossRef]
- 86. DB, M.Y.; Rafie, A.M.; Abd Aziz, S.; Azrad, S.; Masri, M.M.M.; Shahi, A.; Marzuki, O. Classification of oil palm female inflorescences anthesis stages using machine learning approaches. *Inf. Processing Agric.* **2020**, *8*, 537–549.

Agronomy 2022, 12, 518 20 of 20

87. Rosero-Montalvo, P.D.; Erazo-Chamorro, V.C.; López-Batista, V.F.; Moreno-García, M.N.; Peluffo-Ordóñez, D.H. Environment monitoring of rose crops greenhouse based on autonomous vehicles with a WSN and data analysis. *Sensors* **2020**, *20*, 5905. [CrossRef] [PubMed]

- 88. Palacios, F.; Bueno, G.; Salido, J.; Diago, M.P.; Hernández, I.; Tardaguila, J. Automated grapevine flower detection and quantification method based on computer vision and deep learning from on-the-go imaging using a mobile sensing platform under field conditions. *Comput. Electron. Agric.* 2020, 178, 105796. [CrossRef]
- 89. Fitt, B.D.; McCartney, H.; West, J.S. Dispersal of foliar plant pathogens: Mechanisms, gradients and spatial patterns. In *The Epidemiology of Plant Diseases*; Springer: Berlin/Heidelberg, Germany, 2006; pp. 159–192.